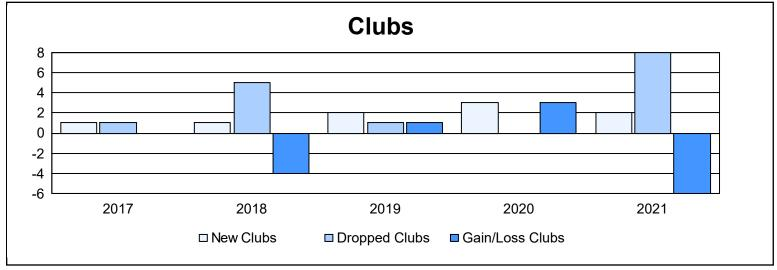
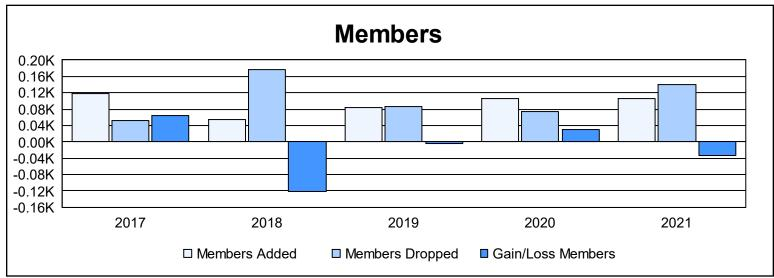
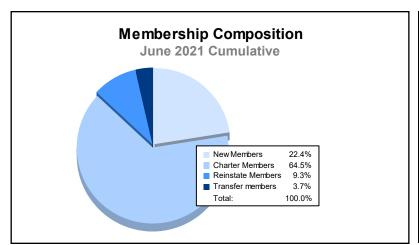
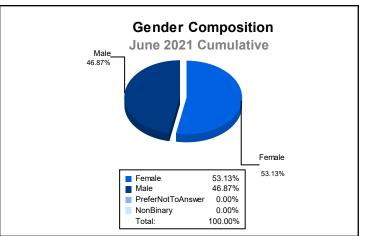
District 415 As of June 2021 Cumulative

Year	New Clubs	Dropped Clubs	Gain/ Loss Clubs	New Members	Charter Members	Reinstate Members	Transfer Members	Total Member Added	Total Members Dropped	Gain/ Loss Members
2016-2017	1	1	0	91	26	0	0	117	53	64
2017-2018	1	5	-4	30	21	1	2	54	176	-122
2018-2019	2	1	1	29	51	1	2	83	87	-4
2019-2020	3	0	3	31	69	2	3	105	75	30
2020-2021	2	8	-6	24	69	10	4	107	140	-33
Average	2	3	-1	41	47	3	2	93	106	-13









MBR0065 Page 2 of 2 8/17/2021 9:41:02AM